



# LifeStream Behavioral Center Annual Community Report Fiscal Year Ending 2017

Vision: To Bring Hope to Life Mission: Supporting Recovery, Promoting Health, Creating Hope

## **Message to Our Community**





LifeStream is thriving and continues to grow in order to meet the behavioral health needs in our community. Thanks to the generosity of our many partners, funders and friends we were able to provide rays of hope to those suffering from debilitating mental illness and substance use disorders over this past year.

We especially thank our legislative leaders who continued to see the valuable services we provide within the community and were able to provide additional resources to help maintain and increase the services we provide. Their support allowed us to create a ten-bed Addictions Receiving Facility which has the capacity to treat several hundred individuals per year, and our outpatient opioid treatment services were greatly enhanced in our medically assisted treatment program. These services will continue to grow to meet the increasing need to curtail the opioid epidemic that is a threat to many in our community.

As always, our staff continue to provide lifesaving and caring services on a daily basis. If not for their selfless devotion to

the wellbeing of our consumers, our community would not be as strong and resilient as it now is. Whether it is providing services to families in the child welfare system, to homeless individuals or to pregnant and post-partum mothers who are in the throes of drug addiction, our staff are helping to save lives and are assisting individuals to become productive again.

LifeStream, where Hope Comes To Life, has been serving our community for 46 years. We were here yesterday, we are here today, and we will be here tomorrow to help those who are in need. Thank you for your continuing support of our Mission to provide effective behavioral health services in all the communities we serve.

LifeStream - "Where Hope Comes to Life"

Tim Morris Chair, Board of Directors

Jonathan M. Cherry President/CEO

#### **LifeStream Board of Directors**

Tim Morris, Chair

Dr. Charles Mojock, Vice Chair

Michael Sleaford, Treasurer

Jonathan M. Cherry, President/CEO

Jennifer Hill, Secretary

Doug Childers, Jr. Claire Hedgcock Paul Johns Frank Pelot Bruce Saylor Jon Simpson Jessie Smith

#### LifeStream Foundation Board

Tracey Clement, President

Marc Robertz-Schwartz, Vice President

Frank Pelot, Treasurer

Tera Townsend, Secretary

Jonathan M. Cherry, President/CEO

Sherry Olszanski, Executive Director

Dawn Cary

**Mayor Robert Morin** 

Doug Childers, Jr.
Justin Cumbo

Terri Kracht Angie Riviere

Alan Garcia

Ricardo Rojas

Valerie Gray Claire Hedgcock **Sharron Semento** 

### Fiscal Year 2017Accomplishments

Funded by SAMHSA in a nationwide competition to initiate assisted behavioral health outpatient treatment with court ordered cases in Lake County. A team of ten (10) staff began operation of the treatment team in early 2017.

Awarded the contract by Kids Central, Inc. to provide Child Welfare care management and adoptions services for Lake and Sumter counties. Services commenced on August 1, 2016.

Worked with our State Legislative Delegation to continue the special allocation to provide inpatient psychiatric care at our Baker Act Public Receiving Facilities. The appropriation pays for ten unfunded indigent beds.

The Council on Accreditation of Rehabilitative Facilities (CARF) notified LifeStream that an additional maximum three-year accreditation was earned for 2017 through 2020.

The Veterans Administration chose LifeStream by competitive bid to create an eight-bed substance use disorder residential treatment center to be located in Lake County.

Services were implemented with new State allocations to fund our Central Receiving System (CRS) in Lake County. This created a ten bed Addictions Receiving Facility (ARF) and funded Care Management and crisis team staff as part of our Baker Act Receiving Facilities operation in Leesburg.

Planning continued for our new twenty bed crisis stabilization unit (CSU) in Clermont to accommodate the tremendous population growth of Lake and Sumter counties over the past fifteen years, especially in South Lake County and The Villages.

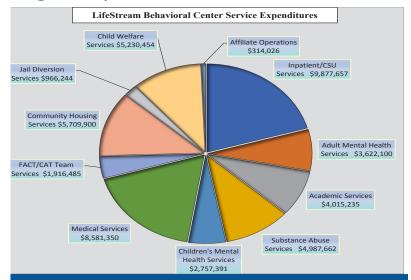
We participated in solutions to the opioid epidemic that has engulphed the country. Our Vivitrol program has expanded in Lake County, and plans were laid to begin offering enhanced medically assisted treatment services in Sumter, Hernando and West Orange counties.

The State legislature appropriated funds to create a Forensic Multidisciplinary Treatment team for Orange County. LifeStream was awarded the contract in January 2017 by Central Florida Cares, Inc.

Our dedicated 600+ staff members, board of directors and volunteers are committed to our vision of "Bringing Hope to Life"



# **Agency Fiscal & Service Information**



	2015-2016	2016-2017
Assets	\$ 37,451,636	\$ 38,813,931
Liabilities	\$ 14,665,706	\$ 12,456,338
Net Assets	\$ 22,785,930	\$ 26,357,593

#### PROGRAM UTILIZATION - FY ENDED JUNE 30, 2017

**Individuals Served: 13,908 (unduplicated)** 

PROGRAMS	CLIENTS*	VISITS+
Mental Health		
Adult	13,215	144,032
Child	4,876	79,158
Substance Abuse		
Adult	2,766	47,214
Child	1,493	11,303
Wellness Integration		
Primary Care	990	8,531
<b>Homeless Services</b>		
Anthony House	134	14,728
Open Door	463	16,037
TOTAL BY PROGRAMS	23,937	321,003

PROGRAMS	CLIENTS*	VISITS+	
Inpatient Services			
Psychiatric Hospital	1,918	11,311	
Inpatient Hospital Detox	219	699	
Crisis Stabilization Unit (Children)	586	2,512	
Crisis Stabilization Unit(Adult)	513	2,392	
ARF	423	1896	
Residential			
Adult Choice	71	4,817	
Geriatric	20	4,691	
Phoenix House	15	4,229	
Our Turning Point Ranch	19	2,069	
HOPE House - Grove Street	10	2,721	
Lake Region Homes	10	3,650	
Road to Home	36	5,701	
Anthony House	85	9,803	
Anthony House ASA Res Level II	49	4,925	
Recovery Choice	43	2,107	
Outpatient			
Access Center	69	495	
Adult Case Management	386	9,317	
AOT Assisted Outpatient Treatment	18	851	
CAT	72	2,523	
Children's Clinical On-Site Services (CCOSS)	217	3,465	
Children's Case Management	300	12,373	
Community Support & Rehabilitative Services	159	12,595	
Comprehensive Assessment	46	46	
Crisis Support Emergency	3,514	4,845	
CRS Care Management	345	2,314	
CRS Outpatient	228	498	
Florida Assertive Community Treatment (FACT)		30,697	
Family Behavior Therapy Team	95	7,009	
Family Intervention Specialists	220	2,496	
Forensic AMH Case Management	66	1,584	
Forensic Community Services Team	56	2,223	
FMT Forensic Multidisciplinary Team	12	702	
LAKE Academy	373	30,171	
MAT - ME Opiod Grant	8	83	
Our Turning Point Ranch	19	1,882	
Outpatient Adult Mental Health	619	4,466	
Outpatient Adult Substance Abuse	855	18,739	
Outpatient Childrens Mental Health	1,006	13,234	
Outpatient Childrens Substance Abuse	52	475	
Physicians - Childrens	1,583	9,820	
Physicians - Adult	5,311	35,895	
Physicians SA - Adult	41	154	
Potentials - Intervention Prevention Substance Abuse - Adult	150	3,787	
Strong United Resilent Families (SURF)	1 371	196 5 511	
Substance Abuse Case Management	35	5,511 988	
Open Door (Homeless Drop In)	463		
Supported Housing	43	16,037 2,138	
Treatment Alternatives for Safer	43	2,136	
Communities (TASC) - Adult	406	3,858	
Treatment Alternatives for Safer	100	5,050	
Communities (TASC) - Juvenile	1164	5,038	
Youth and Family Recovery (YAFR)	127	2,003	
Primary Care	990	8,531	
1 I I I I I I I I I I I I I I I I I I I	770	0,551	
TOTAL BY SERVICES	23,937	321,003	
* Clients served is a duplicated count + Visits are unduplicated			
Individual Clients Served (unduplicated) 13,908			

Funding provided by the State of Florida, Department of Children and Families, Agency for Health Care Administration, Homeless Services Network of Central Florida, Mid Florida Homeless Coalition, United Way of Lake & Sumter Counties, Lake County Children's Services Council, Orange County Citizens' Commission for Children, Community Foundation of South Lake, Central Florida Cares Health System, Kids Central, Inc., Lutheran Services Florida, Lake and Sumter Counties, municipalities, public and private foundations, client fees and donations.















